



		Ī			
I	1	!	I .	1	

# UNDUPLICATED PUPIL COUNT

\$2,107,723





## Parents, Staff, & Community

Goal 1

Goal 2

Goal 3

## **Principals & District Office**

### Goal 1

- .

#### Goal 2

Goal 3



## Parents, Staff, & Community

Goal 1

Goal 2

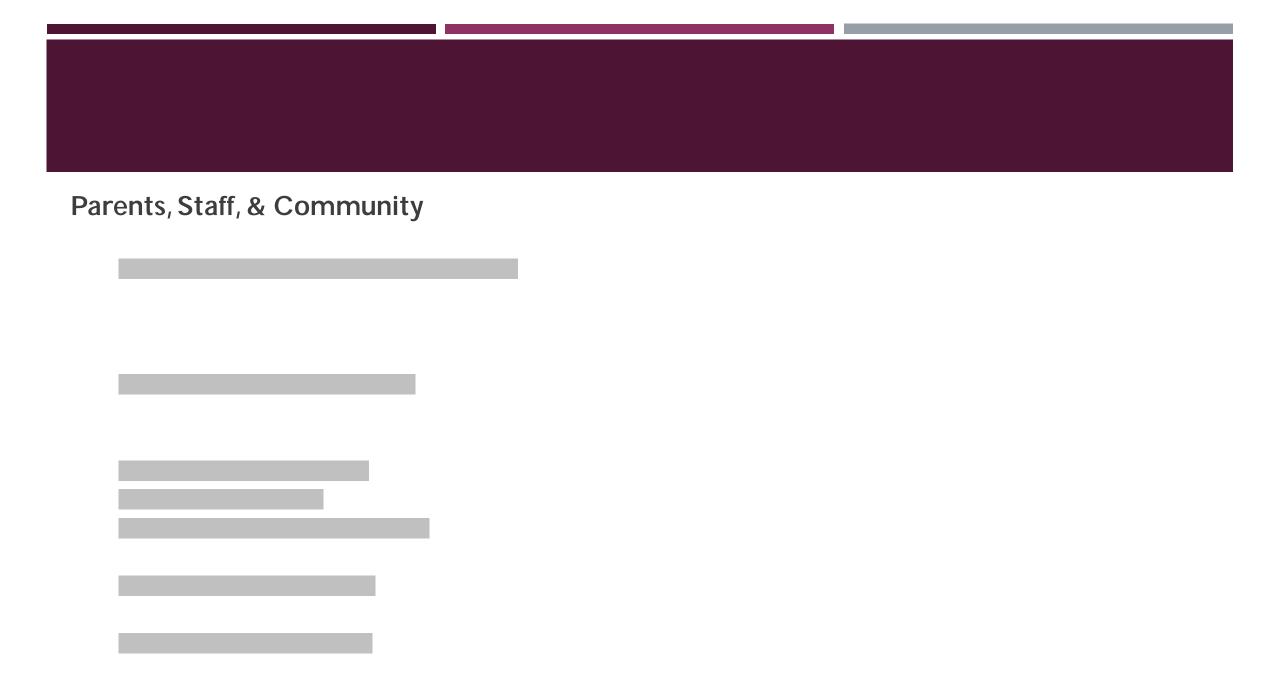
Goal 3

## **Principals & District Office**

Goal 1

Goal 2


Goal 3














Budgeted Expenditures for Goal 1	Allocation
English Learner Program – Minimum Program Requirements*	1,442,578*
Full-Time Curriculum Specialists for all Elementary Schools (11 FTEs)	1,513,911
Library Coordinators at Elementary Schools (6.94) FTEs)	383,100
Targeted support for at-promise students who are in the GATE Program	5,000



Budgeted Expenditures for Goal 2	Allocation



Budgeted Expenditures for Goal 2	Allocation	
Secondary (Online) Credit Recovery	322,439	
Secondary At-Risk Intervention Specialists (6 FTEs)	448,725	
Elementary At-Risk Intervention Specialists (11 FTEs)	927,751	
Costs for PBIS TrainingRis Ic1r0-0.003-23.3s 6.3725.34.6 (BY)1T2 4	Tw 6.3 0 ut/P 725h/P & (iny A)-2 (pt) <b>]</b>	Tc 0

## LCAP RESOURCES

- BUSD LCAP Website: \_\_\_\_\_\_
- California School Dashboard: \_\_\_\_\_\_
- California Department of Education's LCFF Site \_\_\_\_\_\_
- California Department of Education LCFF Frequently Asked Questions